



Micro Commercial Components 20736 Marilla Street Chatsworth **Micro Commercial Components**

CA 91311

Phone: (818) 701-4933 (818) 701-4939 Fax:

MB5005 THRU MB5010

Features

- Halogen free available upon request by adding suffix "-HF"
- Case to Terminal Isolation Voltage 2500V (RMS)
- High Conductivity Metal Case
- Any Mounting Position
- Epoxy meets UL 94 V-0 flammability rating
- Moisture Sensitivity Level 1
- Lead Free Finish/Rohs Compliant (Note1) ("P"Suffix designates Compliant. See ordering information)

Maximum Ratings

- Mounting Torgue: 20 in-lbs Maximum
- Surge Rating Of 400 Amps
- Mounting Hole For #8 Screw
- Operating Temperature: -55°C to +125°C
- Storage Temperature: -55°C to +150°C
- UL Recognized File # E165989

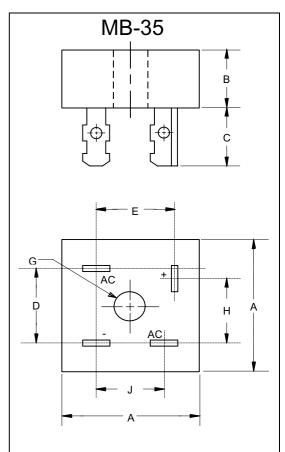
MCC Catalog Number	Device Marking	Maximum Recurrent Peak Reverse Voltage	Maximum RMS Voltage	Maximum DC Blocking Voltage
MB5005	MB5005	50V	35V	50V
MB501	MB501	100V	70V	100V
MB502	MB502	200V	140V	200V
MB504	MB504	400V	280V	400V
MB506	MB506	600V	420V	600V
MB508	MB508	800V	560V	800V
MB5010	MB5010	1000v	700V	1000v

Electrical Characteristics @ 25°C Unless Otherwise Specified

.100ti ivai viiai avtoi 13tiv3 😸 20 0 viiiv33 vtiivi Mi30 opvoiliva					
Average Forward Current	$I_{F(AV)}$	50.0A	$T_C = 55^{\circ}C$		
Peak Forward Surge Current	I _{FSM}	400A	8.3ms, half sine		
Maximum Forward Voltage Drop Per Element*	V_{F}	1.2V	I_{FM} = 25A per element; T_J = 25°C		
Maximum DC Reverse Current At Rated DC Blocking Voltage	I _R	10μA 1mA	T _J = 25°C T _J = 125°C		
Typical Thermal Resistance Junction to Case (Note 1)	R $_{ heta}$ JC	1.5K/W	Per element		

1. High Temperature Solder Exemption Applied, see EU Directive Annex Notes 7

50 Amp Single Phase **Bridge Rectifier** 50 to 1000 Volts



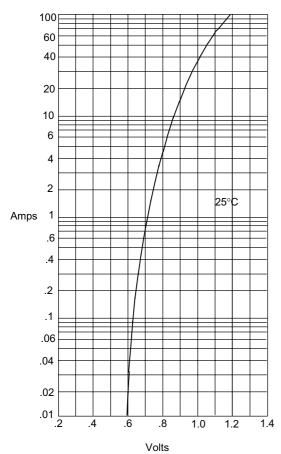
DIMENSIONS					
	INCHES		MM		
DIM	MIN	MA	MIN	MA	NOTE
Α	1.115	1.135	28.33	28.83	
В	.427	.447	10.85	11.35	
С	.428	.468	10.87	11.89	
D	.688	.730	17.48	18.50	
Е	.618	.658	15.70	16.71	
G	.193		4.90		Ø
Н	.618	.658	15.70	16.71	
J	.530	.570	13.46	14.48	

^{2.} Thermal resistance junction to case mounted on heatsink.

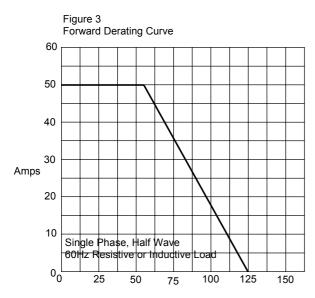


MB5005 thru MB5010

Figure 1
Typical Forward Characteristics



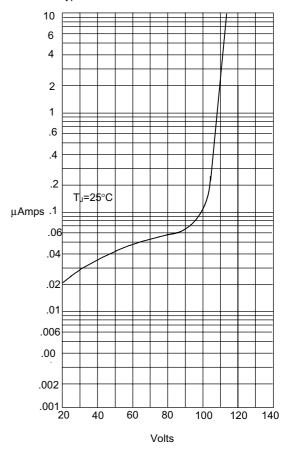
Instantaneous Forward Current - Amperesversus Instantaneous Forward Voltage - Volts



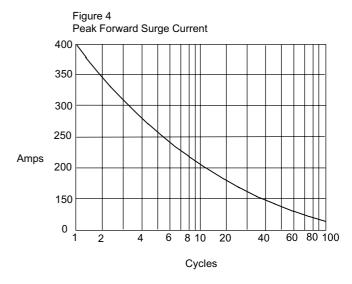
Mounted on a 220x220x50mm ALplateheatsink

Average Forward Rectified Current - Amperes *versus*Case Temperature - °C

Figure 2 Micro Commercial Components
Typical Reverse Characteristics



Instantaneous Reverse Leakage Current - MicroAmperesersus Percent Of Rated Peak Reverse Voltage - Volts



Peak Forward Surge Current - Amperesversus Number Of Cycles At 60Hz - Cycles



Ordering Information

Device	Packing
(Part Number)-BP	Bulk;400Pcs/Ctn

Note: Adding "-HF" suffix for halogen free, eg. Part Number-BP-HF

IMPORTANT NOTICE

Micro Commercial Components Corp. reserves the right to make changes without further notice to any product herein to make corrections, modifications, enhancements, improvements, or other changes. **Micro Commercial Components Corp.** does not assume any liability arising out of the application or use of any product described herein; neither does it convey any license under its patent rights, nor the rights of others. The user of products in such applications shall assume all risks of such use and will agree to hold **Micro Commercial Components Corp.** and all the companies whose products are represented on our website, harmless against all damages.

LIFE SUPPORT

MCC's products are not authorized for use as critical components in life support devices or systems without the express written approval of Micro Commercial Components Corporation.

CUSTOMER AWARENESS

Counterfeiting of semiconductor parts is a growing problem in the industry. Micro Commercial Components (MCC) is taking strong measures to protect ourselves and our customers from the proliferation of counterfeit parts. MCC strongly encourages customers to purchase MCC parts either directly from MCC or from Authorized MCC Distributors who are listed by country on our web page cited below. Products customers buy either from MCC directly or from Authorized MCC Distributors are genuine parts, have full traceability, meet MCC's quality standards for handling and storage. MCC will not provide any warranty coverage or other assistance for parts bought from Unauthorized Sources. MCC is committed to combat this global problem and encourage our customers to do their part in stopping this practice by buying direct or from authorized distributors.